





A Message from Triad

As an industry leader with over 37 years in business, we continue to offer our clients exceptional design ideas through an annually updated portfolio. These completed projects provide a springboard for the design possibilities with your outdoor space. We will provide you with all of the information you need to make confident informed decisions. During the process we will help guide you through the design, planning, and execution stages. We have some of the most experienced artisans in the country, all of whom have made Triad the successful company that it is today. We pride ourselves on being with you every step of the way. Our salesmen and foremen are always available to answer any questions you may have. In the end, we are confident that you will have a better understanding why Triad continues to be an industry leader in hardscape design and installation.

Thank you for choosing Triad.

John Merck President








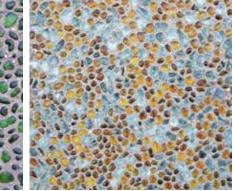
TABLE OF CONTENTS

AGGREGATE COLORS - TAN	1-4
AGGREGATE COLORS - GREY	5-12
AGGREGATE COLORS - GLASS	13-14
BENCHES	15-16
AGGREGATE COLORS - PLUM	17
AGGREGATE COLORS - WHITE	18
NATURAL STONE COLORS	19-20
MARBLE & TRAVERTINE	21-22
STAMP OPTIONS	23-24
STONE EPOXY COLORS	25-26
POOL PLASTER FINISHES	27-40
CANTILEVER	41-42
OVERLAY	45-46
WATER & FIRE	47-52
CUSTOM OPTIONS	53-56

Exposed Aggregate Colors









Custom aggregate available upon request



Aggregate Colors - Tan



GINGERSNAP

Aggregate Colors - Tan





BLEND 2







CEDAR









COBBLESTONE SMALL T

ECLIPSE T

Aggregate Colors - Tan













HOLLISTON LARGE

4

H



BLACK WINTER















BLEND 1











BROOK<u>STONE SMALL</u>







BUFF G



CHEROKEE

7



COBBLESTONE SMALL G



COBBLESTONE LARGE G



COBBLESTONE/ ROAN RIVER







DRIFTWOOD LARGE





DRIFTWOOD MIX

DUSK 1



HIMALAYAN SALT

HOLLISTON LARGE G



HOLLISTON SMALL G



MISTY







NATURAL WINTER



POPEPPER





ROAN RIVER



SHEFFIELD GREY-BUFF



SHEFFIELD GREY-WINTERGREEN



TEXAS RAINBOW G



WASHINGTON NATURAL

11



WASHINGTON NATURAL PLUS 1^{1/2}



WASHINGTON NATURAL 3/4



WHITE CORAL



WASHINGTON NATURAL DRIFTWOOD



WINTERGREEN SMALL MIX



WINTERGREEN LARGE MIX



12

Aggregate Colors - Plum



BLUSH 3



PLUM

Aggregate Colors - White




Aggregate Colors - Glass




Strawberry



Rootbeer



Pineapple




Green Apple



Azura Mist





Blueberry



Grape



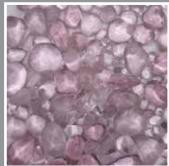
Glacier Ice



Herbal Tea



Blue Raspberry



Cotton Candy



Black Licorice



Aggregate Colors - Glass



DRIFTWOOD | BLUE GLASS



EMERALD GLASS DRIFTWOOD



DRIFTWOOD | PURPLE GLASS



WASHINGTON NATURAL | BLUE GLASS



SHEFF GRAY WINTERGREEN AZURE



ROAN RIVER | AMBER GLASS

16

BENCHES



BENCHES




Natural Stone Colors



TRAVERTINE - SILVER

Natural Stone Colors



TRAVERTINE - NATURAL


Marble & Travertine







Porcelain



Stamp Options





CARVED & TEXTURED



RANDOM GRANITE



TRAVERTINE

ASHLAR SLATE

EUROPEAN FAN


Other Finishes




BROOM



Stonecoat Epoxy Colors



Stonecoat Epoxy



Beautiful stone varieties add another dimension to your indoor floors, pool & spas. Stonecoat can be applied as an overlay to existing surfaces. *Shown as epoxy (upper) & Grouted (lower)



Pool Plaster Finishes

Edge

1111



ST. MAARTEN

Luna Quartz - Plaster Colors








AZUL TREASURE





BLUE OCEAN




BLUE PACIFIC COAST





GRIGIO TREASURE

IVORY MIST











RIVIERA COAST




SAPPHIRE TREASURE






SKY BLUE TREASURE


TAHOE COAST



Plaster Colors - Prism Matrix



Plaster Colors - Prism Matrix





BLUE LAGOON



CERULEAN BLUE



DEEP SEA BLUE





ECLIPSE

GLOSSY BLACK

34

Plaster Colors - Prism Matrix





INDIGO BLUE







LUXE



MORNING LIGHT

35



MOONLIGHT

PARADISE COVE

Plaster Colors - Prism Matrix





SOUTH BEACH







STARLIGHT





TWILIGHT










BALI BLUE




BLACK MAGIC






BLUE





CADET BLUE




CARIBBEAN

BRILLIANT BLUE





CRYSTAL BLUE




EMERALD



GOLD




GULF WHITE



LAGUNA BLUE





MIDNIGHT





PICASSO BLUE

39

SAGE









TROPICAL



TURTLE BEACH

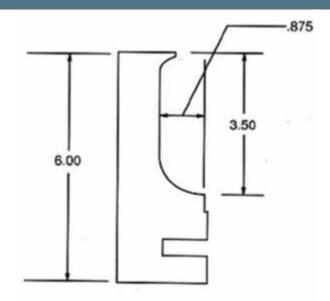


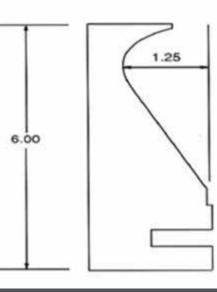
CANTILEVER



CANTILEVER


3.50



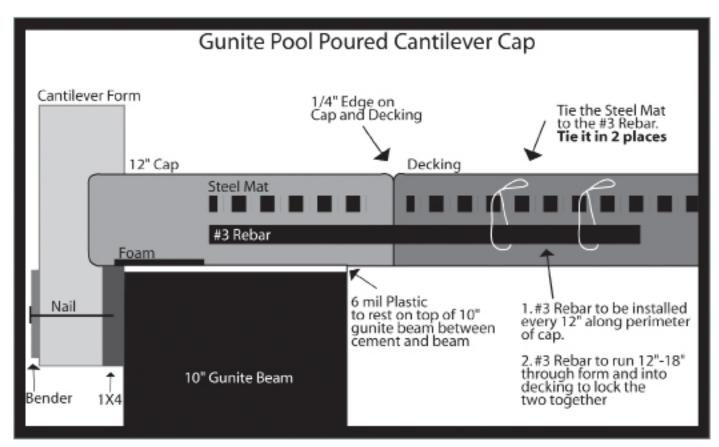


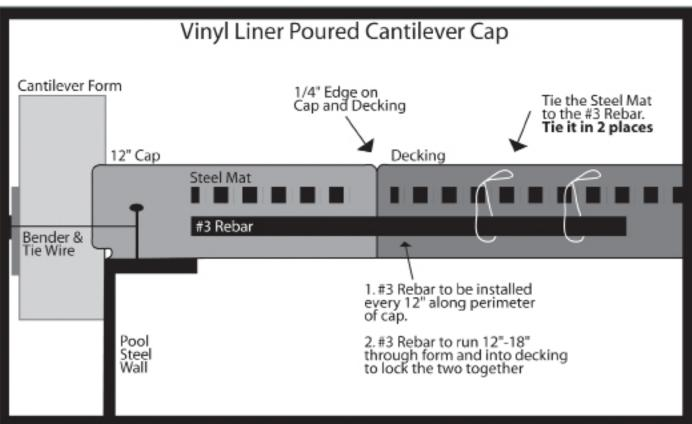
REGULAR

CAPSTONE



Cantilever







Cantilever

DECK-O-SEAL PROCESS





Overlays



Overlays


KOOL DECK

Kool Deck produces a "Dash Finish" that is ideal for residential and commercial swimming pool decks. Kool Deck is noticeably cooler than broom finish concrete. When applied properly, Kool Deck retains a non-skid quality even when wet.




Water & Fire Features














Custom Options



Custom Options



Custom Work



Custom Work












A precise, dustless concrete cutting saw.







Thank you for choosing Triad Associates



Triad Associates Inc.

100 Downing Ave Haverhill, MA 01830 Phone · 978-373-4223 www.triadassociatesinc.com